

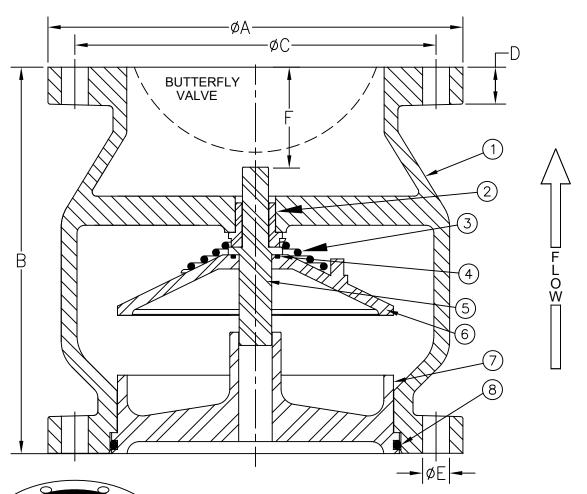
Sizes 6" & 8" / 150 mm & 200 mm 150# Flange

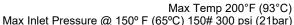
## **Flomatic Corporation**

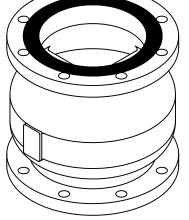
## **NSF/ANSI 61**

IAPMOR&T









Max Illiet Plessure @ 130 P (03 C) 130# 300 psi (2 Ibal											
Item #	Qty	Description	Material	ASTM							
1	1	Body (Epoxy Coated)	Ductile Iron	A536 65-45-12							
2	1	Bushing	Stainless Steel	316							
3	1	Spring	Stainless Steel	316							
4	1	O'ring	EPDM	5778-70							
5	1	Stem	Stainless Steel	316							
6	1	Poppet	Stainless Steel	316							
7	1	*Seat Ring	Stainless Steel	316							
8	1	O-Ring	EPDM	5778-70							

\*OPTIONAL RESILIENT SEAT AVAILABLE, ADD "R" TO THE PART NUMBER

## **Dimensions (150# Ansi B16.42 Flanges)**

MSS SP-125 Compliant PATENT # 6,024,121

Si	ze	Part #		ØA		E	В		øс		D		ØE		F		Weight		# of
inch	mm		inch	mm	inch	mm	inch	mm	inch	mm	inch	mm	inch	mm	lbs	kg	Size	Bolts	
6	150	2244ST	11	279	9.75	248	9.50	241	1	25	.88	22	2.44	62	75	34	3/4	8	
8	200	2245ST	13.50	343	12.56	319	11.75	299	1.13	29	.88	22	3.25	83	116	53	3/4	8	

Flomatic Corporation can accept no responsibility for possible errors in catalogues, brochures and other printed material. Flomatic Corporation reserves the right to alter its products without notices. This also applies to product already agreed. All trademarks in this material are property of the respective companies. All rights reserved. ©2024 Flomatic Corporation. The drawings & information on this drawing sheet are the sole & exclusive property of Flomatic Corporation. Any reproduction, distribution, display or use of these drawings or information in whole or in part without written authorization of Flomatic Corporation is strictly prohibited. www.flomatic.com

