
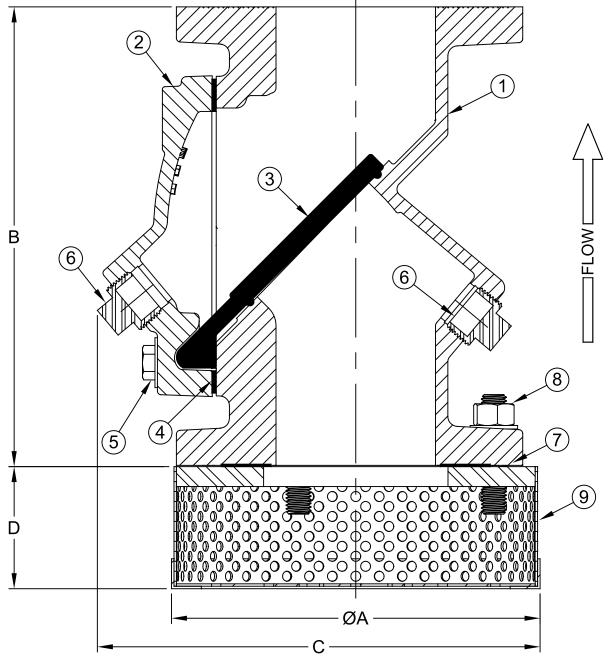
Foot Valve

Sizes 3" Thru 12" / 75 mm Thru 300 mm

Materials







Open Area: 50-60% Max Temp 140°F (60°C) Max Pressure 250psi (18bar)

ltem #	Qty	Description	Material	ASTM	ltem #	Qty	Description	Material	ASTM	
1	1	Body (Epoxy Coated)	Ductile Iron	65-45-12	6	2	Plug	Stainless Steel	304	
2	1	Cover (Epoxy Coated)	Ductile Iron	65-45-12	7	1	Gasket	Vellumoid		
3	1	Disc*	Buna (w/ DI disc)	EP5360	8	4	Stud / Washer	Stainless Steel	304	
4	1	Gasket	Buna		9	1	Strainer Assembly	Stainless Steel	316	
5	A/R	Cover Bolt / Washer	Stainless Steel	304	* Optional EPDM or Viton Coated Steel					

Flomatic Corporation can accept no responsibility for possible errors in catalogues, brochures and other printed material. Flomatic Corporation reserves the right to alter its products without notices. This also applies to product already agreed. All trademarks in this material are property of the respective companies. All rights reserved. ©2025 Flomatic Corporation. The drawings & information on this drawing sheet are the sole & exclusive property of Flomatic Corporation, distribution, display or use of these drawings or information in whole or in part without written authorization of Flomatic Corporation is strictly prohibited, www.flomatic.com

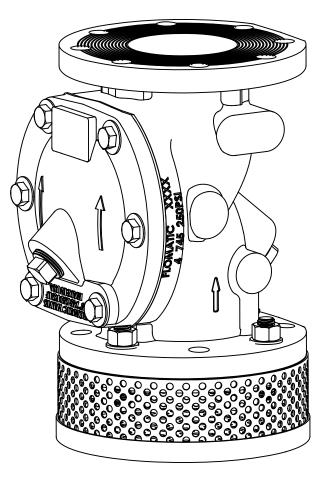


Foot Valve

Sizes 3" Thru 12" / 75 mm Thru 300 mm







Dimensions (150# ANSI B16.1 Flanges)

Size		-	ØA		В		С		D		Weight	
inch	mm	Part #	inch	mm	inch	mm	inch	mm	inch	mm	lbs	kg
3	80	3382F	7.75	197	9.60	244	9.51	242	3	80	48	22
4	100	3383F	9.25	260	11.60	295	11.11	282	3	80	70	32
6	150	3385F	11.25	286	14.06	357	13.21	336	6	150	124	57
8	200	3386F	13.75	349	19.64	499	16.66	423	8	200	260	118
10	250	3387F	16.25	413	24.62	625	20.12	511	10	250	417	190
12	300	3388F	19.25	489	27.56	700	22.50	572	12	300	630	286

Flomatic Corporation can accept no responsibility for possible errors in catalogues, brochures and other printed material. Flomatic Corporation reserves the right to alter its products without notices. This also applies to product already agreed. All trademarks in this material are property of the respective companies. All rights reserved. ©2025 Flomatic Corporation. The drawings & information on this drawing sheet are the sole & exclusive property of Flomatic Corporation. Any reproduction, distribution, display or use of these drawings or information in whole or in part without written authorization of Flomatic Corporation is strictly prohibited. www.flomatic.com

